# **SHEPARD PLACE SHOPS**

### 1047 CASITAS PASS ROAD, CARPINTERIA, CA 93013

ONLY ONE SPACE REMAINING: ±1,152 SF





#### A MEMBER OF CHAINLINKS E TAIL ADVISORS

#### CONTACT US (805) 684-7767

Natalie V. Wagner natalie@lockehouse.com License #01868161 Caden Westwick cwestwick@lockehouse.com License #02244757

The information contained herein has been obtained from sources that have been deemed reliable. While we have no reason to doubt its accuracy we do not guarantee it.



\*Traffic Counts Source: Sites USA REGIS Online 2/02/24



#### LOCATION DESCRIPTION

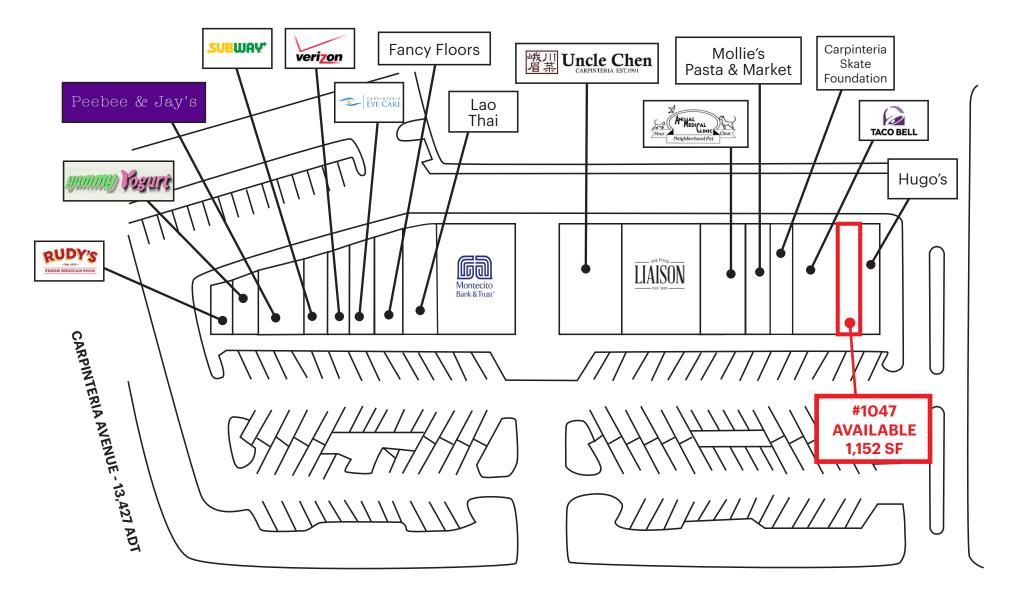
Shepard Place Shops is a neighborhood shopping center on Carpinteria's main retail corridor, with a great tenant mix of franchises and locally owned businesses. Each unit is in move-in condition and offers excellent street visibility. This friendly neighborhood shopping center is the ideal retail location in Carpinteria. Shepard Place Shops is close to Carpinteria's City Hall and Post Office. Major banking institutions, State and local beaches, and variety of local businesses are within walking distance of this center. Located just off of Highway 101 at Casitas Pass Road, Shepard Place Shops is convenient and easily accessible.

#### **PROPERTY PROFILE**

AVAILABLE SPACE	±1,152 SF		
TRAFFIC COUNTS	Casitas Pass Road9,975 ADTCarpinteria Avenue13,427 ADTHWY 10167,211 ADT		
ASKING RENT	\$3.50/SF, NNN (Call Agents for Details)		
NNN	Est. \$0.93/SF		
PROPERTY HIGHLIGHTS	<ul> <li>Located within Carpinteria's Main Retail Corridor</li> </ul>		
	Center has Excellent Street Visibility		
	Opposite Carpinteria Middle School		
	Strong Daytime Demographics		
	Available Now		

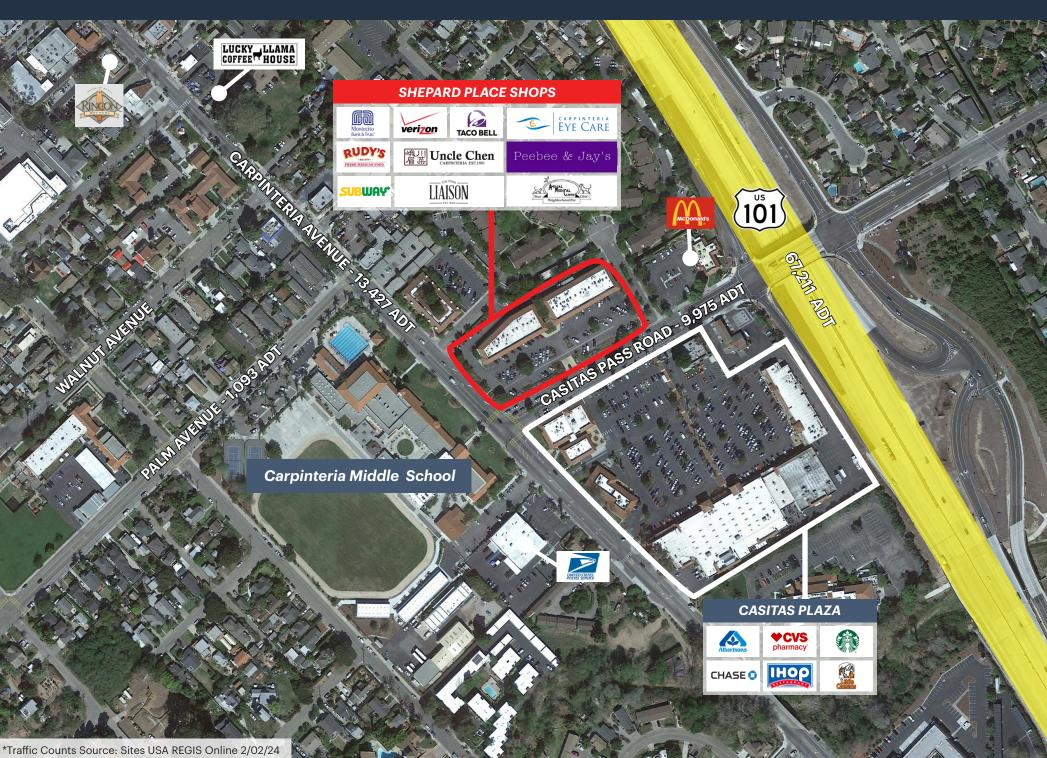


3 |



CASITAS PASS RD. - 9,975 ADT

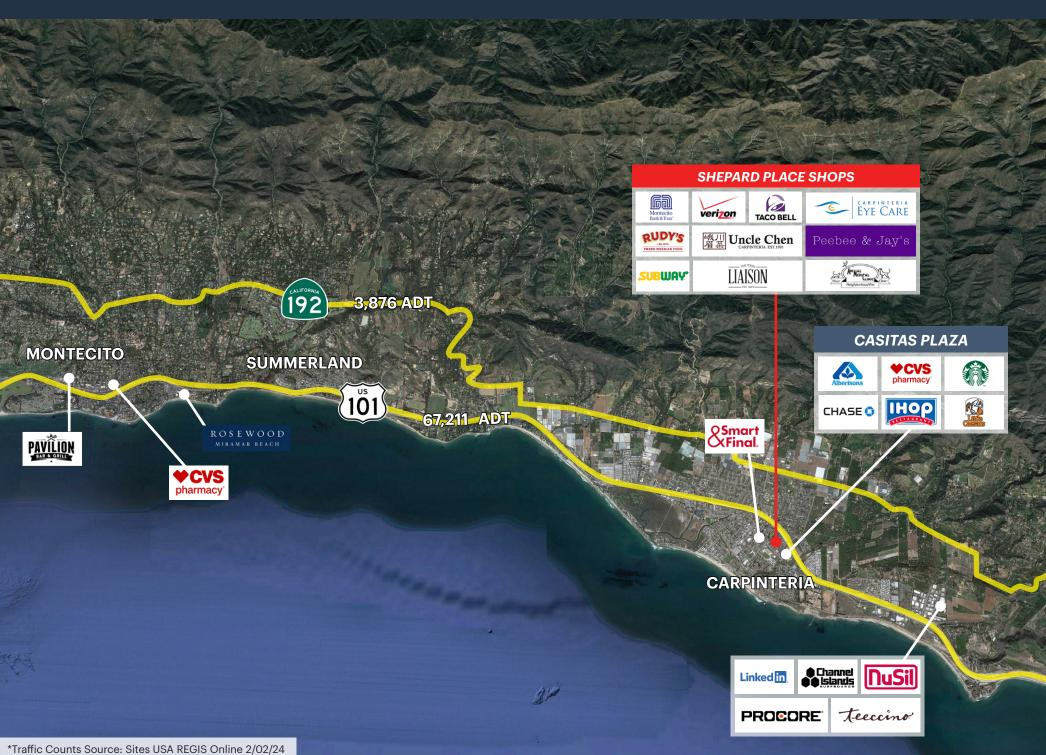
## **CLOSE-UP AERIAL**



4 |

## **MARKET AERIAL**

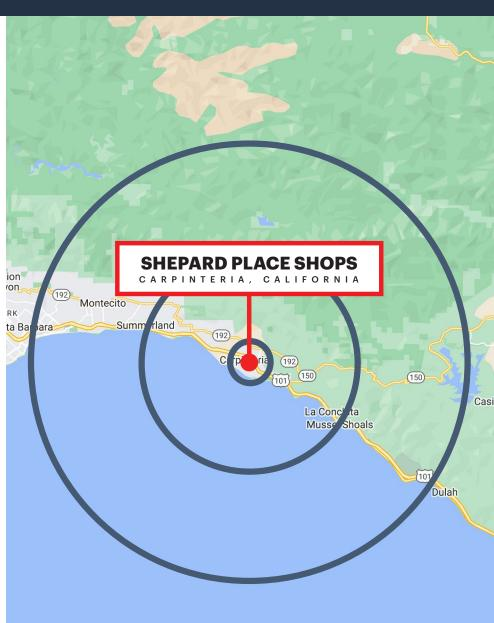
5 |



### **DEMOGRAPHICS**



39	POPULATION	<b>1 MILE</b>	<b>5 MILES</b>	<b>10 MILES</b>
	2023	10,651	16,648	19,064
	ESTIMATED AVERAGE	<b>1 MILE</b>	<b>5 MILES</b>	<b>10 MILES</b>
	HOUSEHOLD INCOME	\$160,195	\$177,384	\$180,779
\$ <b>\$</b> \$ <b>H H H</b>	HOUSEHOLD INCOME DISTRIBUTION \$200,000 or More	<b>1 MILE</b> 24.1%	<b>5 MILES</b> 27.7%	<b>10 MILES</b> 29.5%
\$	MEDIAN HOME VALUE	<b>1 MILE</b>	<b>5 MILES</b>	<b>10 MILES</b>
	\$1,000,000 or More	40.5%	40.1%	44.1%
R B A	<b>COLLEGE DEGREE</b> BACHELOR DEGREE OR HIGHER	<b>1 MILE</b> 42.6%	<b>5 MILES</b> 44.4%	<b>10 MILES</b> 45.3%
	TOTAL RETAIL	<b>1 MILE</b>	<b>5 MILES</b>	<b>10 MILES</b>
	EXPENDITURES	\$213.12 M	\$369.81 M	\$442.78 M



\*Demographics Source: Sites USA REGIS Online 2/02/24